

FIREBOX MATCH LIT

ETHANOL

Fire is beautiful and also dangerous if not handled properly. Please have a qualified gas fitter setup and install this product according to local codes.

This product has been tested and certified by Labtest Certification Inc. as being safe, as long as these minimum clearances to adjacent materials are maintained.

FOR OUTDOOR USE ONLY

NORTH AMERICA SPECIFICATIONS

ETHANOL Gas type: Gas press: N/A

BTU / kWh: 60,000/11.7 or less (varies w/

amount of "media" in chamber)

UK & EUROPEAN SPECIFICATIONS

Gas type: ETHANOL

Gas press: N/A

BTU / kWh: 60,000/11.7 or less (varies w/

amount of "media" in chamber)

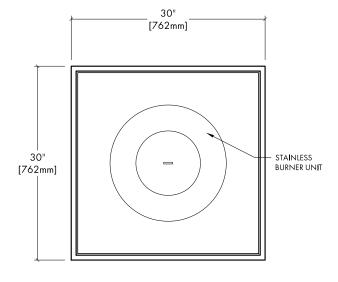
CONCRETE SPECS

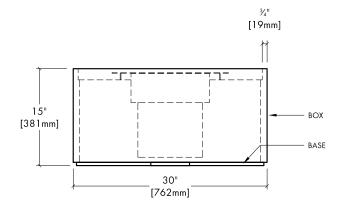
10,000 psi (proprietary) Strength:

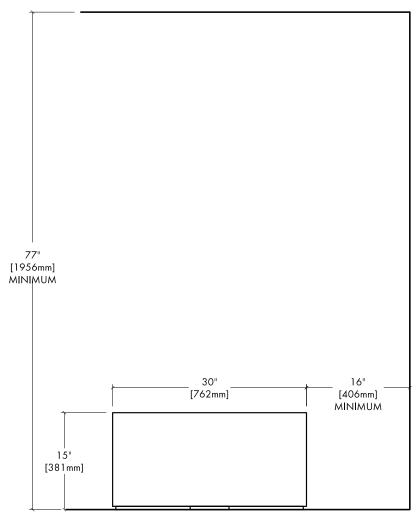
Weight: 200 lbs / 90 kg

JOB / ORDER Name or Number:

Signature & Date:







CLEARANCES to ADJACENT MATERIALS