

Fire Features

HALO 48 ELEVATED ELECTRONIC START

NG & LP

Fire is beautiful and also dangerous if not handled properly. Please have a qualified gas fitter setup and install this product according to local codes.

This product has been tested and certified by Labtest Certification Inc. as being safe, as long as these minimum clearances to adjacent materials are maintained.

FOR OUTDOOR USE ONLY

NORTH AMERICA SPECIFICATIONS

Gas type: Natural Gas Propane
Gas press: 3.5" - 7.0" w.c. N/A

Electrical: 24V / 110 VAC 24V / 110 VAC

1.5A, 60 hz 1.5A, 60 hz

BTU / kWh: 40,000/11.7 76,000/22.5

ANSI Z21.97-2014 CSA 2.41-2014



UK & EUROPEAN SPECIFICATIONS

 Gas type:
 Natural Gas
 Propane

 Gas press:
 G20
 G30

 Electrical:
 240~V, 0.13A
 240~V, 0.13A

 50/60 hz,
 50/60 hz

 0.027kW
 0.027kW

Heat Out: G20/11.7 G30/22.5

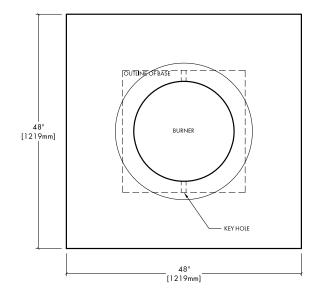
CONCRETE SPECS

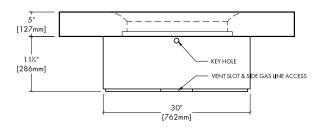
Strength: 10,000 psi (proprietary) Weight: Top - 420 lbs / 190 kg

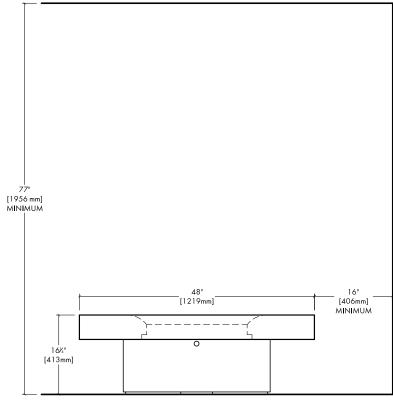
Base - 170 lbs / 77 kg Bottom - 60 lbs / 27 kg

JOB / ORDER Name or Number:

Signature & Date:







CLEARANCES to ADJACENT MATERIALS